

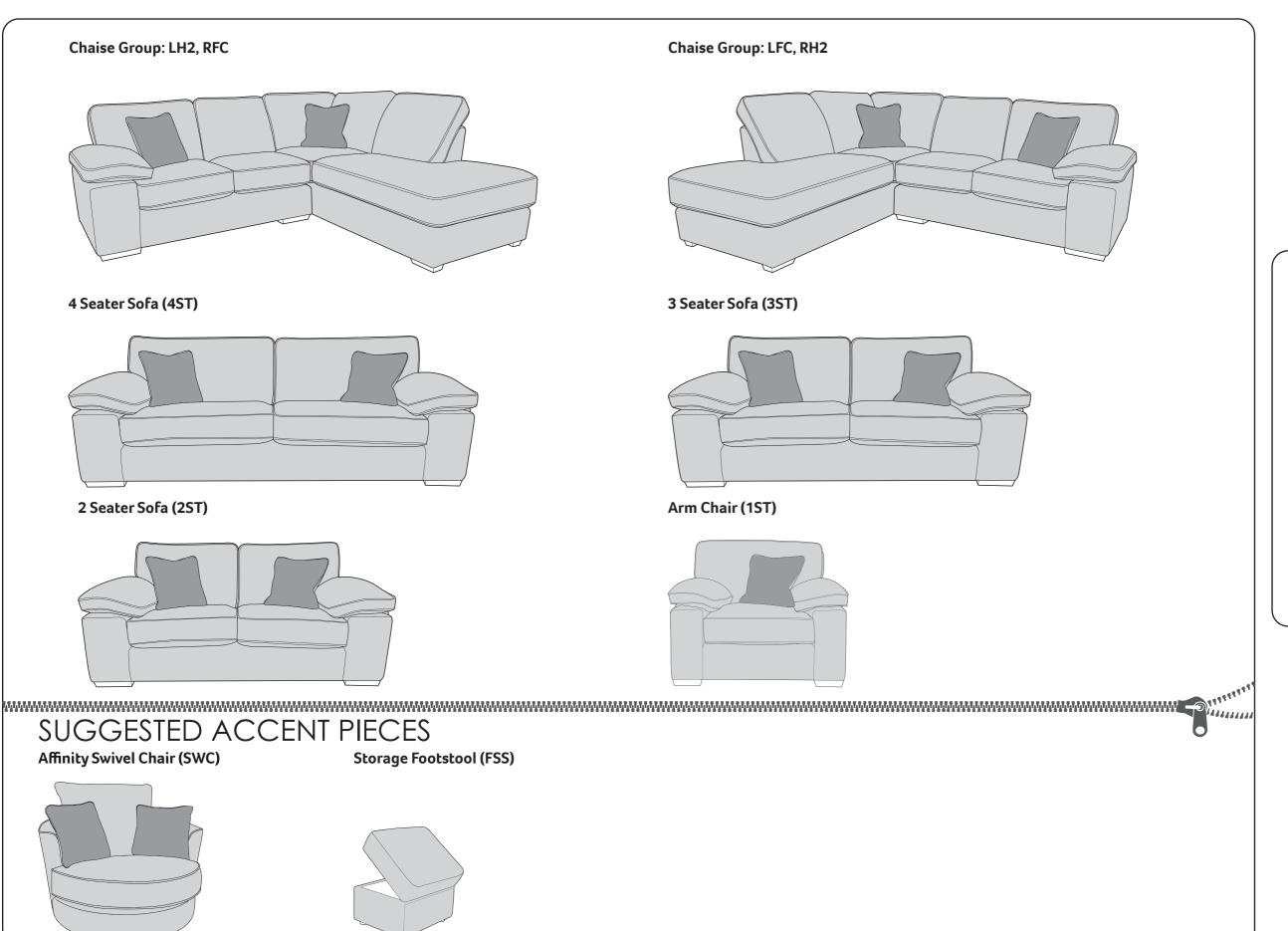
Lara Collection

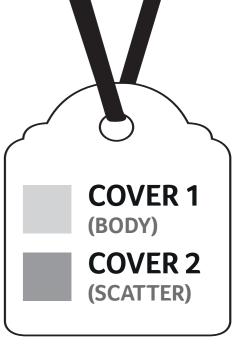
LH2. RFC chaise group shown in Henman Shark (Cover 1) and Otto Slate (Cover 2). Affinity Swivel accent chair shown in Henman Moss (Cover 1) and Otto Slate (Cover 2).



LARA COVER GUIDE - STANDARD BACK

Please use this guide when ordering the following pieces to clarify cover options.







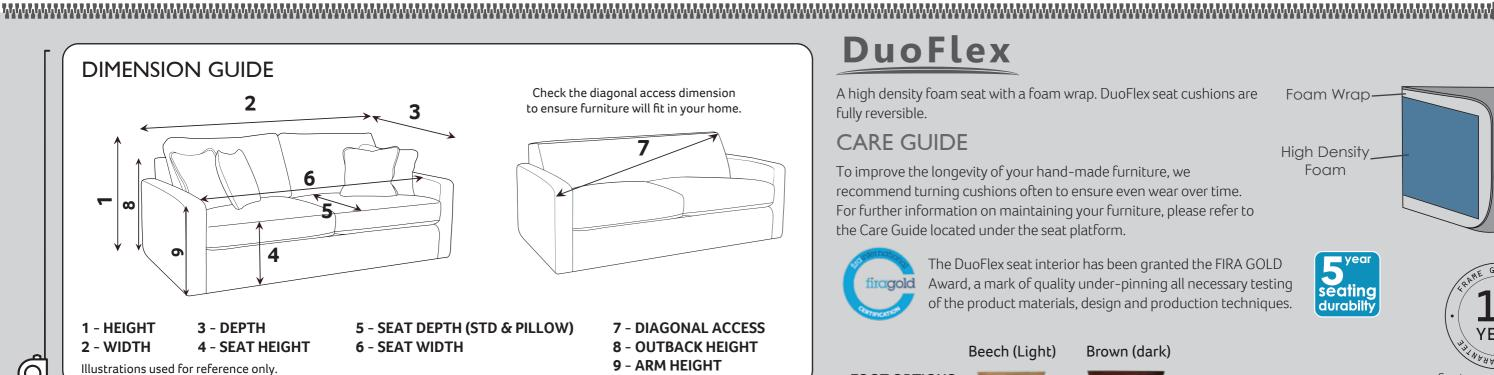




LARA DIMENSIONS (CM)

AVAILABLE PIECES	HEIGHT 1	WIDTH 2	DEPTH 3	SEAT HEIGHT 4	SEAT DEPTH 5	SEAT WIDTH 6	ACCESS DIAGONAL 7	OUTBACK HEIGHT 8	ARM HEIGHT 9	WEIGHT (KG)
LH2, RFC GROUP or LFC, RH2 GROUP	92	259	220	52	N/A	N/A	N/A	71	61	113
LH2/RH2 UNIT	92	162	97	52	60	144	208	71	61	53.5
LFC/RFC UNIT	92	220	97	52	60	N/A	186	71	N/A	59.5
4 SEATER SOFA (4ST)	92	239	97	52	60	156	250	71	61	66
3 SEATER SOFA (3ST)	92	212	97	52	60	147	227	71	61	62
2 SEATER SOFA (2ST)	92	184	97	52	60	115	206	71	61	58
ARM CHAIR (1ST)	92	107	97	52	60	55	137	71	61	39.5
ACCENT PIECES										
AFFINITY SWIVEL CHAIR (SWC)	90	114	111	N/A	N/A	N/A	N/A	N/A	N/A	34
STORAGE FOOTSTOOL (FSS)	45	63	50	N/A	N/A	N/A	75	N/A	N/A	12.5

^{*} Hardwood & composite board frame.



DuoFlex

A high density foam seat with a foam wrap. DuoFlex seat cushions are fully reversible.

CARE GUIDE

To improve the longevity of your hand-made furniture, we recommend turning cushions often to ensure even wear over time. For further information on maintaining your furniture, please refer to the Care Guide located under the seat platform.



The DuoFlex seat interior has been granted the FIRA GOLD Award, a mark of quality under-pinning all necessary testing of the product materials, design and production techniques.



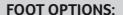
Foam Wrap-

High Density_ Foam



Beech (Light)

Brown (dark)







^{*} Dowelled, screwed, glued & stapled joinery.

^{*} Light & Dark Wood foot options.

^{*} Reversible, high performance Duoflex seating.

^{*} Fibre filled backs for added comfort.

^{*} Fibre filled scatter cushions included.

^{*} Serpentine seat & silent wire.

^{*} Elasticated back webbing.